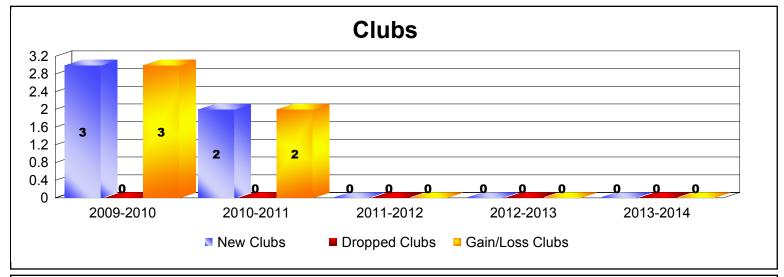
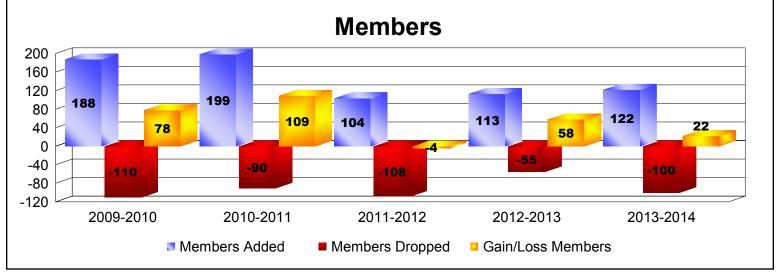
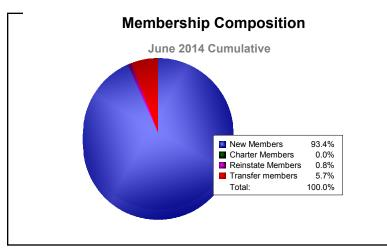
District 102 C

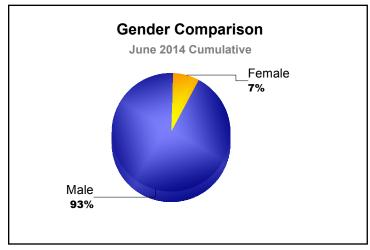
As of June 2014 Cumulative

Year	New Clubs	Dropped Clubs	Gain/ Loss Clubs	New Members	Charter Members	Reinstate Members	Transfer Members	Total Member Added	Total Members Dropped	Gain/ Loss Members
2009-2010	3	0	3	123	62	1	2	188	-110	78
2010-2011	2	0	2	148	41	1	9	199	-90	109
2011-2012	0	0	0	93	0	4	7	104	-108	-4
2012-2013	0	0	0	110	0	0	3	113	-55	58
2013-2014	0	0	0	114	0	1	7	122	-100	22
Average	1	0	1	118	21	1	6	145	-93	53









MBR0065 Page 1 of 1 9/2/2014 12:29:24PM